

MODELS: M-0.5, M-1, M-2

OPERATING INSTRUCTIONS, INSTALLATION & MAINTENANCE MANUAL INCLUDING SPARE PARTS LIST



Mody Pumps Inc.

2166 Zeus Court Bakersfield, CA 93308

Tel.: (661) 392-7600 FAX.: (661) 392-7601

EMAIL: sales@modypump.com http://www.modypump.com



((



Mody LIFE IS PRECIOUS - THINK SAFETY

- 1. Most accidents can be avoided by using COMMON SENSE.
- Please read the operation and maintenance instruction manual supplied with the pump. If you did not receive one, please call your local distributor before pump installation.
- 3. Do not wear loose apparel that may become entangled in the impeller or other moving parts.
- 4. Always use appropriate safety equipment, such as safety glasses, when working on the pump or piping.
- 5. Pumps build up heat and pressure during operation-allow time for pumps to cool before handling or servicing.
- 6. Only qualified service personnel should install, operate and repair pump.
- 7. Keep clear of suction and discharge openings. DO NOT insert fingers in pump with power connected.
- 8. Do not pump flammable or hazardous materials (gasoline, acids, alkalis, etc.)
- 9. Do not block or restrict discharge hose, as it may whip or burst catastrophically under pressure.
- 10. Make sure lifting handles/hooks are securely fastened each time before lifting.
- 11. Do not lift pump by the power cord under any circumstances.
- 12. Do not exceed manufacturer's recommendation for optimum performance, as this could cause the motor/pump to overheat and lead to premature wear or failure.
- 13. Secure the pump in its operating position so it does not tip over, fall or slide.
- 14. Keep away from impeller when power is connected.
- 15. Submersible Pumps are not approved for use in swimming pools, recreational water installations, decorative fountains or any installation where human contact with the pumped fluid is common.
- 16. Do not operate pump without adequate protection and safety devices in place.
- 17. Always replace safety devices that have been removed during service or repair.
- 18. To reduce risk of electrical shock, pump must be properly grounded in accordance with the National Electric Code and all applicable state and local codes and ordinances.
- 19. To reduce risk of electrical shock, always disconnect the pump from the power source before handling or servicing.
- 20. Any wiring of pumps should be performed by a qualified electrician.
- 21. Never operate a pump with a power cord that has frayed or brittle insulation.
- 22. Cable should be protected at all times to avoid punctures, cuts, and abrasions inspect frequently.
- 23. Never handle connected "hot" power cords with wet hands.
- 24. Never operate a pump with a plug-in type power cord without a ground fault circuit interrupter, adequate overload and short circuit protection.

IMPORTANT !!! MODY Pumps Inc. is not responsible for losses, injury, or death resulting from a failure to observe these safety precautions, misuse or abuse of pumps or equipment.

Mody Pumps Inc.: 2166 Zeus Court, Bakersfield, CA 93308 Tel.: (661) 392-7600 Fax: (661) 392-7601

INTRODUCTION

THE "mody" MOTOR DRIVEN PORTABLE SUBMERSIBLE PUMPS HAVE BEEN DEVELOPED DUE TO A LONG FELT NEED OF HAVING A TRULY MAINTENANCE FREE PUMPSET FOR VARIOUS APPLICATIONS. THE PUMP IS A LIGHTWEIGHT, COMPACT UNIT ENABLING IT TO BE USED IN MOST SEA-CRAFT AND DIFFICULT LAND INSTALLATIONS. THE UNIT CONSISTS OF A VERTICAL CENTRIFUGAL PUMP WITH AN IN-BUILT SPLIT CAPACITOR START SQUIRREL CAGE, INDUCTION ELECTRIC MOTOR WHICH IS AVAILABLE FOR VARIOUS ELECTRIC SUPPLY CONFIGURATIONS. THE PUMPED WATER IS USED AS A COOLING MEDIUM WHICH COOLS THE ELECTRIC MOTOR. THE PUMPSET CAN ALSO BE USED IN ANY POSITION THUS MAKING IT IDEAL FOR DEWATERING IN DIFFICULT LOCATIONS.

THE SERVICE LIFE OF A SUBMERSIBLE PUMP DEPENDS MAINLY ON TWO THINGS: THE DEPENDABILITY OF THE SEALING SYSTEM AND THE WEAR RESISTANCE OF THE PUMP WEAR PARTS.

ALL "mody" SUBMERSIBLE SUMP PUMPS INCORPORATE A UNIQUE SEALING SYSTEM. THE CONSTRUCTION CONSISTS OF DOUBLE MECHANICAL SEALS, IMMERSED IN AN OIL BATH. THE COMPLETE PACKAGE IS A PRESSURE COMPENSATED SEALING DEVICE WHICH ENSURES A MINIMAL PRESSURE DIFFERENTIAL ACROSS THE SEAL FACES, IRRESPECTIVE OF THE DEPTH SETTING OF THE PUMP OR THE HEAD AGAINST WHICH THE PUMP IS OPERATING.

IN "mody" Submersible sump pumps, all wear parts are readily replaceable as needed. Both wear and electricity consumption are still further reduced when the pumps are fitted with built-in level controls for automatic starting and stopping. It is however recommended that irrespective of type of pump, adequate motor protection switchgear should be used at the installation. We strongly recommend the use of suitable control panels which are available from us incorporating all required protection devices.

IT IS IN THE INTEREST OF THE USER THAT HE GO THROUGH THIS MANUAL IN DETAIL PRIOR TO USING THE PUMP. THE MANUAL WILL HELP HIM UNDERSTAND THE CONSTRUCTIONAL FEATURES AND TO OBTAIN TROUBLE FREE SERVICE FROM THE PUMP.

PURPOSE:

THE PUMP HAS BASICALLY BEEN DESIGNED AS A PLUG-IN EWATERING UNIT TO PUMP OUT FLOODED INSTALLATIONS OR ANY CONDITIONS THAT NEED DEWATERING OF UNWANTED FLUIDS. THE PUMP HAS BEEN DESIGNED TO HANDLE WATER CONTAMINATED WITH OIL AS WELL AS ABRASIVE PARTICLES NORMALLY ASSOCIATED WITH RAW WATER. THE MAXIMUM SIZE OF PARTICLES THAT CAN BE HANDLED IS APPROX. 1/4". THE MAXIMUM SPECIFIC GRAVITY OF THE PUMPED FLUID SHOULD NOT EXCEED 1.1.

OVERALL DIMENSIONS AND WEIGHT.

	M-0.5	M-1	M-2
OVERALL HEIGHT	12.95"/329MM	14"/356MM	17"/432MM
MAX. DIAMETER	7.25″/184MM	7.25″/184MM	8.85"/225MM
MAX. WEIGHT	28LBS/12.7KGS	31LBS/14KGS	52LBS/23.6KGS

MAINTENANCE SERVICES REQUIRED.

THE FOLLOWING CHECKS TO BE DONE AT INTERVALS INDICATED BELOW:

- 1. CONDITION OF SEALS TO BE CHECKED AT EVERY 2500 HRS. OF OPERATION BY ASCERTAINING THE CONDITION OF OIL IN THE SEAL CHAMBER.
- 2. MONTHLY RUNNING OF PUMP FOR AT LEAST 5/10 MINUTES AND CHECKING OF AMPERES DRAWN AND INSULATION RESISTANCE. (MIN. INSULATION RESISTANCE 1 MEG. OHM AND MAX. CURRENT DRAWN AS PER NAME PLATE)

SAFETY PRECAUTIONS.

- 1. ENSURE THAT THE INSULATION RESISTANCE OF THE MOTOR IS AT LEAST 1 MEG. OHM BEFORE ENERGIZING THE UNIT.
- 2. CHECK THAT THE AVAILABLE POWER SUPPLY (VOLTAGE, PHASE, FREQUENCY) MATCHES WITH THE DETAILS ON THE PUMP NAMEPLATE.
- 3. ENSURE THAT THE GROUND WIRE IN THE 3 CORE CABLE SUPPLIED WITH THE PUMP IS SECURELY EARTHED.
- 4. ENSURE HOSE CONNECTION IS CORRECTLY AND SECURELY FITTED
- 5. ENSURE DELIVERY HOSE IS FREE FROM KINKS AND SHARP BENDS.
- 6. DO NOT LIFT OR PULL THE PUMP UNDER ANY CIRCUMSTANCES BY MEANS OF THE CABLE. THE PUMP MUST BE LOWERED/LIFTED FROM THE SPACE TO BE PUMPED BY USING A LIFTING ROPE ATTACHED TO THE HANDLE/EYEBOLT PROVIDED IN THE PUMP.
- 7. DRY RUNNING OF THE PUMP IS NOT DESIRABLE. HOWEVER THE PUMP WILL NOT BE DAMAGED OR SUFFER ANY ILL EFFECTS IF IT IS RUN DRY FOR SHORT PERIODS (UPTO APPROX. 30 MINUTES).
- 9. THE MAXIMUM PUMP SUBMERGENCE RECOMMENDED IS 50 FEET.
- 10. THE SPECIFIC GRAVITY OF PUMPED FLUID SHOULD NOT EXCEED 1.1 UNDER ANY CIRCUMSTANCES. PUMP IS DESIGNED TO OPERATE IN FLUIDS WITH pH from 5 8.
- 11. IF PUMP IS NOT USED AND LYING IN STORAGE FOR MORE THAN 30 DAYS PLEASE ENSURE THAT THE SEAL FACES ARE NOT GAUGE LOCKED ROTATE THE IMPELLER/KICK START THE UNIT ONCE A MONTH. REFER TO INSTRUCTIONS ON DISASSEMBLY/REASSEMBLY OF MECH. SEALS IN THE EVENT THE FACES HAVE LOCKED.

FAULT FINDING IN THE UNIT.

TROUBLE GUIDE	CAUSE R	REMEDY
PUMP DOES NOT START.	4.BLOCKED IMPELLER.	3.CHECK POWER SUPPLY.
3.CHECK & RECONNECT.	1.BLOCKED IMPELLER. 2.PUMP STARTS BUT STOPS 3.VOLTAGE LOW/HIGH 4.CLOGGED STRAINER 5.PUMP RUNNING DRY 6.WATER TOO WARM (ABOVE 60 DEGREES C)	2.CONNECTED FOR WRONG VOLTAGE 3.CONTACT POWER CO. 4.CLEAN STRAINER
PUMP GIVES TOO LITTLE OUTPUT		4.USE NEW HOSE

TECHNICAL DESCRIPTION.

THE MODY SUBMERSIBLE PUMP IS IN ITSELF A COMPLETE PUMPING STATION. BESIDES A POWER SUPPLY AND A DISCHARGE HOSE NO EXTRA EQUIPMENT IS REQUIRED. THE COMPLETE PUMPSET IS IN A MODULAR CONSTRUCTION ENSURING GOOD AND SIMPLE SERVICEABILITY. THE MAJOR DESIGN FEATURES ARE AS UNDER:

THE MOTOR

A RUGGED ALUMINUM DIE CAST/COPPER ROTOR DYNAMICALLY BALANCED TO GRADE 2.5 ACCURACY OF ISO 942.A STAINLESS STEEL SHAFT RUNNING IN TWO BALL BEARINGS. INSULATION CLASS "5" (155 DEGREES CELSIUS). END WINDINGS DULY EPOXY COATED TO PREVENT DETERIORATION OF INSULATION EVEN IN EXTREMELY HUMID CONDITIONS. WINDING WIRE IS DUAL COATED SUITABLE FOR "F" CLASS INSULATION.

THE SEAL CHAMBER

THE HEART OF THE MODY PUMP. DOUBLE MECHANICAL, SILICON CARBIDE V/S SILICON CARBIDE SEAL FACES (LOWER SEAL) AND TUNGSTEN CARBON V/S CERAMIC (UPPER SEAL), SECONDARY SEALS OF HNBR RUBBER AND METAL PARTS IN STAINLESS STEEL, RUNNING IN AN OIL BATH, WITH AN EXTERNAL LIP SEAL - CREATES THE ULTIMATE SEAL SOLUTION. THE DESIGN OPTIMIZES SEAL LIFE AND ALLOWS FOR SIX MONTHLY (2500 HOURS) SERVICE INTERVALS.

BEARINGS.

SINGLE ROW DEEP GROOVE BALL BEARINGS SEALED FOR LIFE WITH A SPECIAL HIGH TEMPERATURE BEARING GREASE REQUIRING NO PERIODIC MAINTENANCE WHATSOEVER.

THE HYDRAULIC ELEMENTS.

THE STAINLESS STEEL IMPELLER RUNNING AGAINST A CAST IRON SUCTION COVER AND WEAR PLATE, CONSTITUTE THE HYDRAULIC ELEMENTS OF THE PUMP. THE IMPELLER CAN BE ADJUSTED TO MAINTAIN MAXIMUM OUTPUT AFTER USAGE WITHOUT PARTS REPLACEMENT. IT IS IMPORTANT, HOWEVER, TO MAINTAIN CLEARANCES BETWEEN THE WEAR PARTS.

CABLE GLAND ASSEMBLY. (REFER DRG.)

THE PUMP IS SUPPLIED WITH 20 FEET CABLE AS STANDARD. THE CABLE IS A 3 CORE EPR SHEATHED AND INSULATED CABLE CONFORMING TO INTERNATIONAL STANDARDS. THE CABLE IS WATERPROOF AND CAN BE COMPLETELY SUBMERGED IN WATER. THE CABLE IS TERMINATED IN THE PUMP AT THE CABLE GLAND. THE GLAND ASSEMBLY SEALS THE CABLE ON THE OUTSIDE SHEATH. THE CABLE IS ALSO ANCHORED TO THE BODY OF THE PUMP USING A SHACKLE - THIS IS ESSENTIAL TO ENSURE THAT THERE IS NO UNDUE STRAIN ON THE CABLE IF THE PUMP IS PULLED OR LOWERED INADVERTENTLY BY MEANS OF THE CABLE. COMPLETE DETAILS OF THE CABLE GLAND ASSEMBLY ARE SHOWN IN THE DRAWING.

NON REPAIRABLE ITEMS

- 1. ALL "O" RINGS TO BE REPLACED WHENEVER PARTS ARE DISMANTLED.
- 2. SEAL ELASTOMER PARTS SHOULD NEVER BE RE-USED AFTER DIS-ASSEMBLY.
- 3. DO NOT REFILL BEARING GREASE. ALWAYS REPLACE COMPLETE NEW BEARING WITH SPECIAL HIGH TEMPERATURE GREASE.

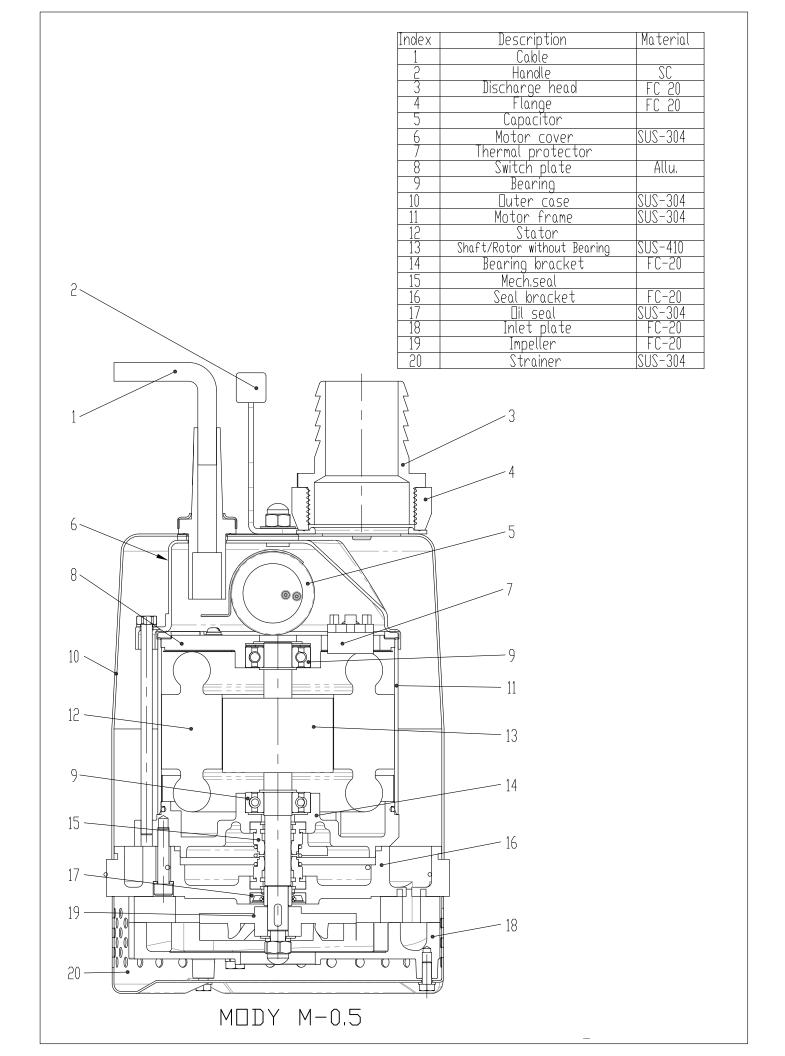
ELECTRICAL INFORMATION.

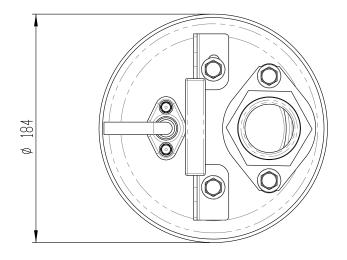
MOTORS ARE DESIGNED TO OPERATE ON SINGLE VOLTAGE AND FREQUENCY. MAX. DEVIATION IN VOLTAGE ALLOWED IS + - 6 % AND FREQUENCY + - 3%. CHECK NAME PLATE FOR OPERATING VOLTAGE AND FREQUENCY.

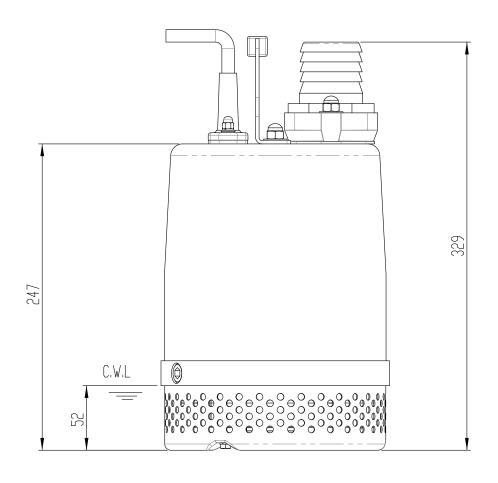
OIL SPECIFICATIONS

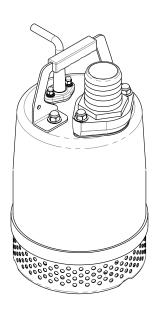
- A) H.P. ENKLO OIL 46/48
- B) SHELL TELLUS 29.
- C) CHEVRON SUPERLA FDA APPROVED WHITE # 10

USE NON-CONDUCTING, NON-FOAMING, NON-DETERGENT OIL ONLY



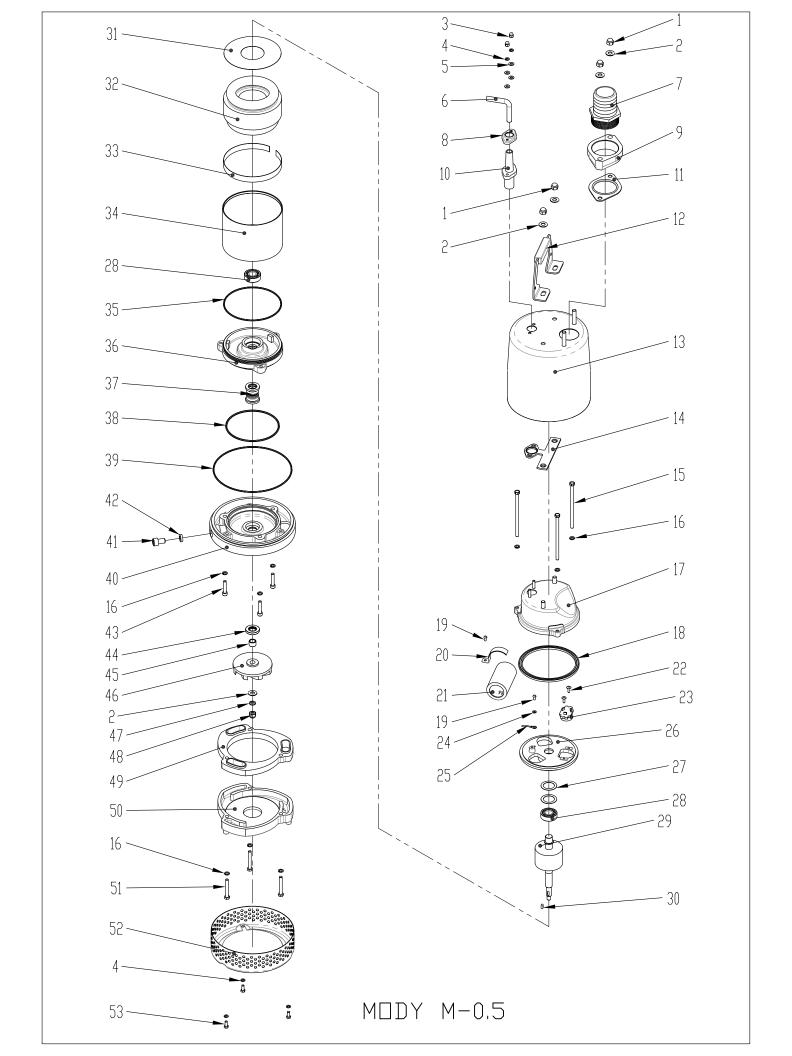






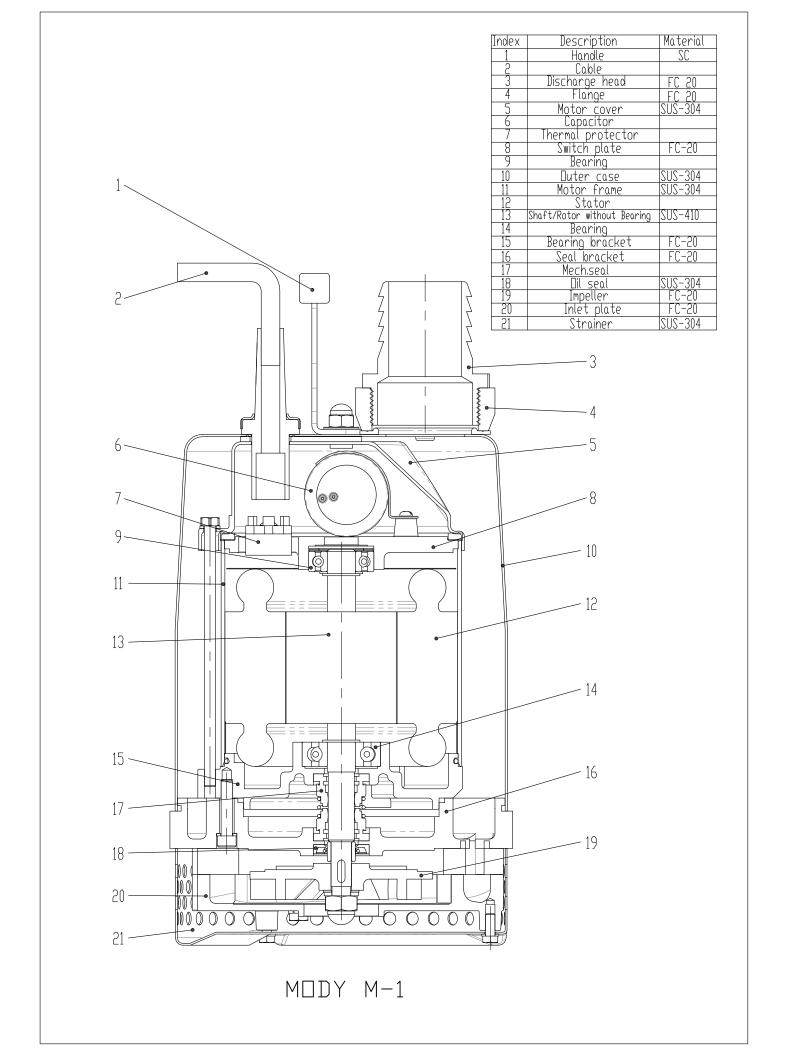
Units :mm

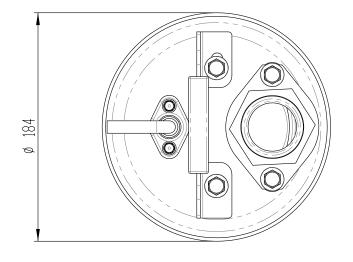
M□DY M-0.5

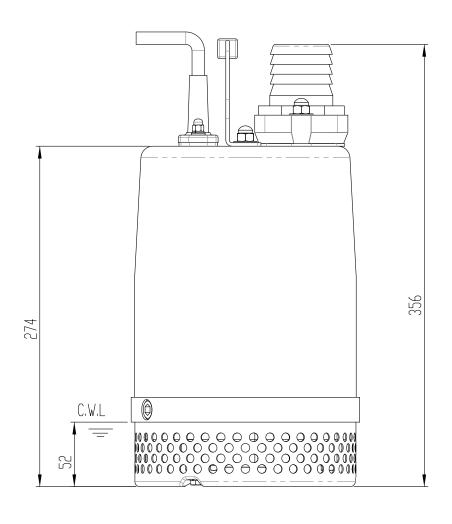


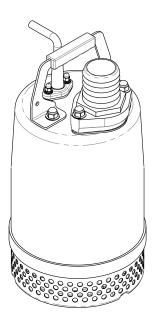
MODY M-0.5 60HZ REV: A

MODY	M-0.5		60HZ	REV	
Index	Code No	Description	Q'ty	Size	Material
1	7424308	Nut	4	M8	SUS-304
2	752430008-01	Washer	5	M8*19*1.1T	SUS-304
3	7424305	Nut	2	M5	SUS-304
4	753430005-01	Spring washer	5	M5 · 3/16"	SUS-304
5	752430005	Washer	4	M5.1*11.17*1T	SUS-304
6	8104163070311		1	SJTW · 16AWG*3C*6.4M	
7	01360632-1	Discharge head	1	2" NPT	FC-20
8	68431	Gland Holder	1		SUS-304
9	1401061	Flange	1	2"	FC-20
10	66715080	Cable gland	1	2 8MM	NBR
11	455FS007510	Gasket	1	Olvilivi	N-70
12	02304	Handle	1		SC
			<u> </u>		
13	1843FS0040	Outer case	1		SUS-304
14	451FS007510	Gasket	1		N-70
15	73436061131	Screw	3	Flat hex.M6*113	SUS-304
16	753430006-01	Spring washer	9	M6 · 1/4"	SUS-304
17	0443FS0075	Motor cover	1		SUS-304
18	452FS015010	Gasket	1		N-70
19	73303040081	Screw	2	Round cross M4*8	SC
20	65312	Shim	1	57mm	SC
21	721250040	Capacitor	1	250V*40UF	
22	73433040121	Screw	2	CrossM4*12	SUS-304
23	7127-05	Thermal protector	1	MGP-38-AGU-806	
24	757300004	Washer	1	4MM	SC
25	811803	Earth lead	1	16AWG*20cm	30
26	0350FS0075	Switch plate	1	TOAWG ZOCIII	Allu.
27	751306202	Wave washer	2	BWW-6202	SC
28	79362021		2		30
	. 	Bearing	<u> </u>	ZZ*6202	CLIC 410
29	321FS0040	Shaft/Rotor without Bearing	1	166*40*15	SUS-410
30	772431-01	Key	1	4*4*10	SUS-304
31	64901123A	Insulating sheet	1	123MM*50	
32	311110204E3-B	Stator	1	25*60*40L	
33	6531114	Shim	1	14MM	SC
34	1743125095	Motor frame	1	125*95H	SUS-304
35	411026-01	O'ring	1	2.62MM*120.3	N-70
36	1936FS0040	Bearing bracket	1		FC-20
37	432214	Mech.seal	1	Double-ED*560*M14	
38	411031-01	O'ring	1	3.1MM*104.4	N-70
39	411026-03	O'ring	1	2.62MM*165	N-70
40	1136FS0075	Seal bracket	1		FC-20
41	73432100161	Screw	1	Socket hex.M10*16	SUS-304
42	459010	Gasket	1		N-70
43	73432060301	Screw	3	Socket hex.M6*30	SUS-304
44	4214316-02	Oil seal	1	16MM-30*5	SUS-304
45	674315-01	Shaft sleeve	1	15MM*11*10.5H	SUS-304
46	1536FS0040084	Impeller	1	151V11V1~11~10.5H 84*11	FC-20
47	753430008-01	Spring washer	1	M8 · 5/16"	SUS-304
48	7434308	Nut	1	M8	SUS-304
49	454FLS004010	Gasket	1	IVIO	N-90
50	1236FS0075	Inlet plate	1		FC-20
51	73431060451	Screw	3	Flat hex.M6*45	SUS-304
52	13435505007	Strainer	1	5.5MM*50*176	SUS-304
53	73431050121	Screw	3	Flat hex.M5*12	SUS-304
	12-21020171	JCICW	J	TIGUTION, IVID 12	JUJ-JU 4

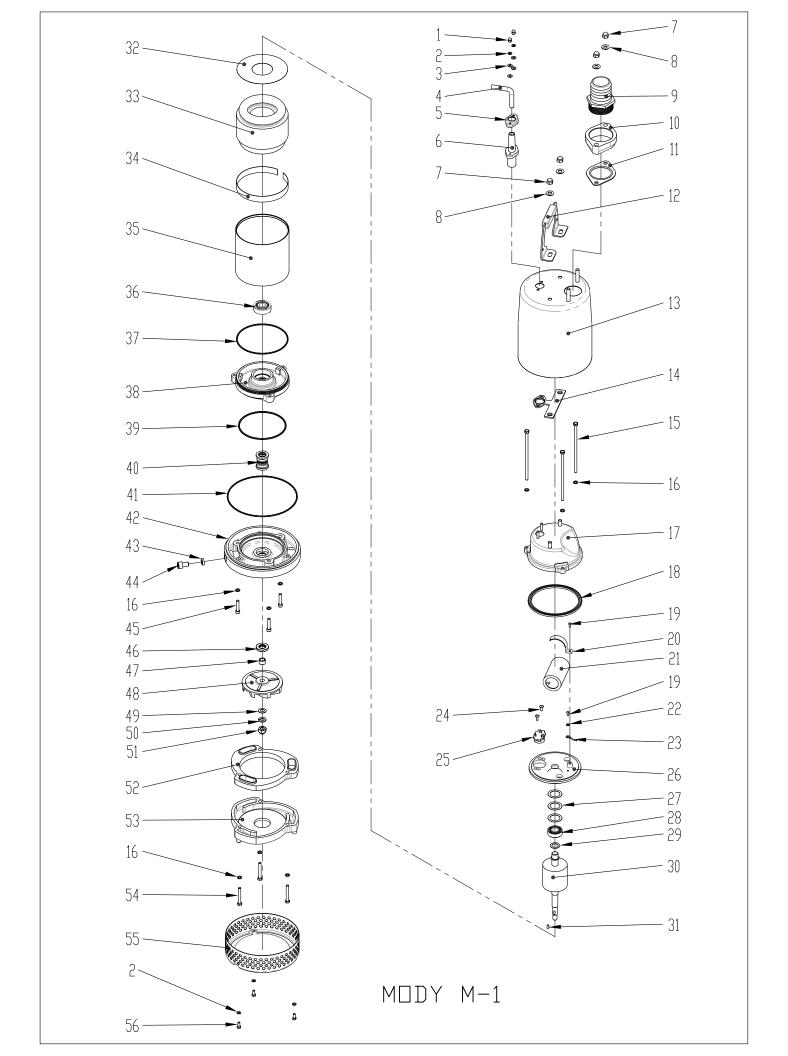




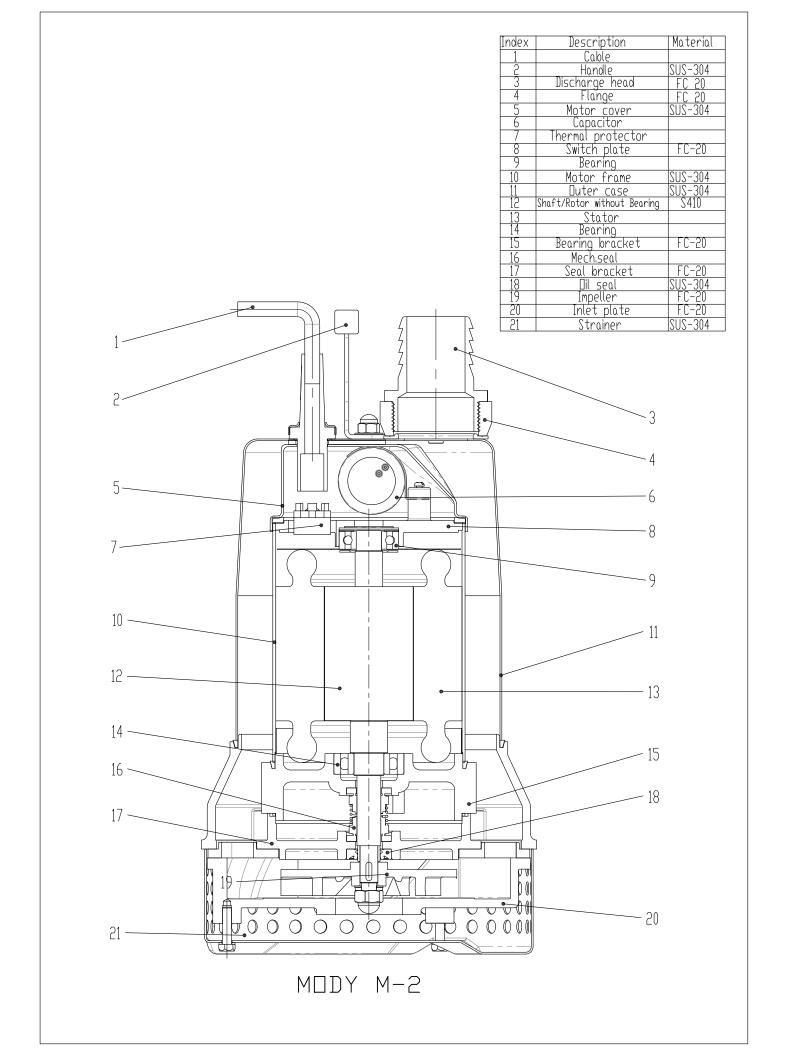


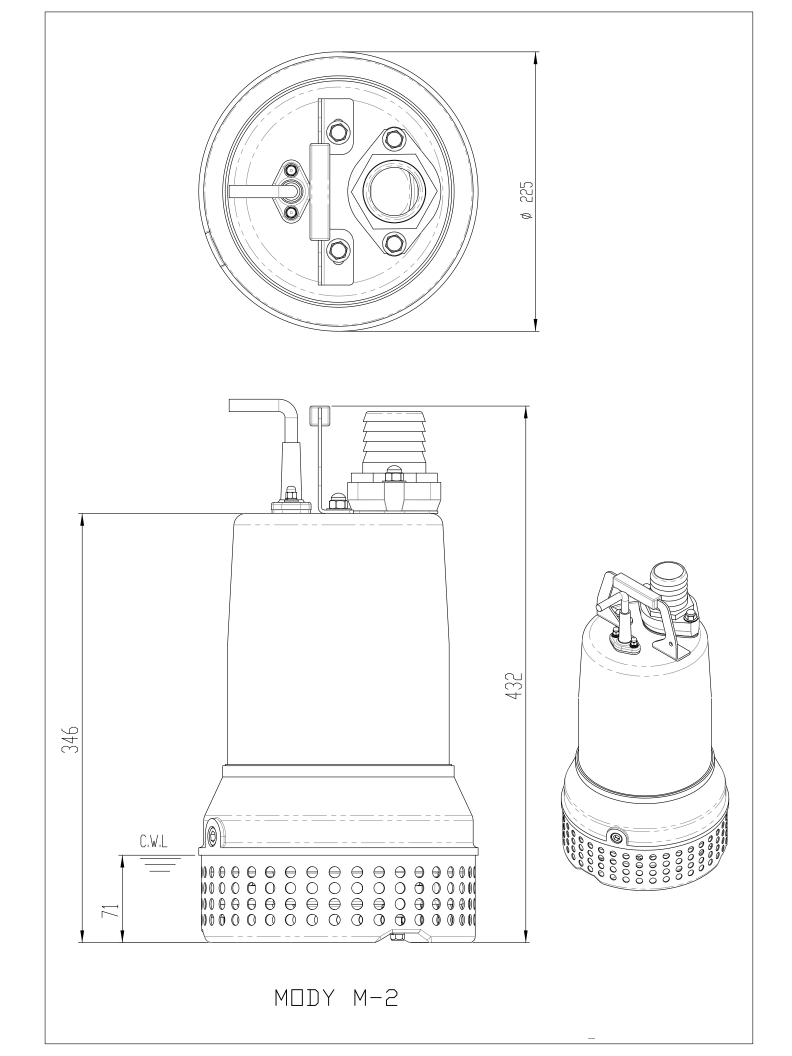


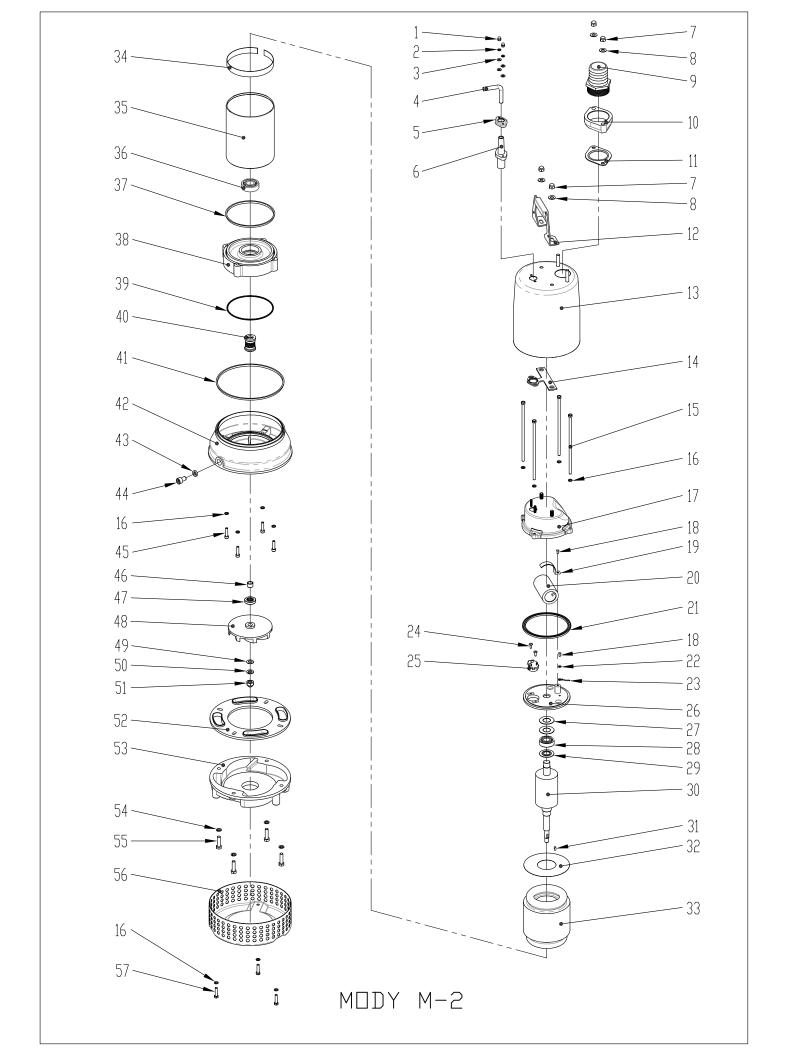
 $M \square D Y M - 1$



MODY	M-I	1	60HZ	REV:	
Index	Code No	Description	Q'ty	Size	Material
1	7424305	Nut	2	M5	SUS-304
2	753430005-01	Spring washer	5	M5 · 3/16"	SUS-304
3	752430005	Washer	4	M5.1*11.17*1T	SUS-304
4	8104143070311	Cable	1	SJTW · 14AWG*3C*6.4M	
5	68431	Gland Holder	1		SUS-304
6	66715085	Cable gland	1	8.5MM	NBR
7	7424308	Nut	4	M8	SUS-304
8	752430008-01	Washer	4	M8*19*1.1T	SUS-304
9	01360632-1	Discharge head	1	2" NPT	FC-20
10	1401061	Flange	1	2"	FC-20
11	455FS007510	Gasket	1		N-70
12	02304	Handle	1		SC
13	1843FS0075	ļ	1		SUS-304
	<u> </u>	Outer case			
14	451FS007510	Gasket	1		N-70
15	73436061401	Screw	3	Flat hex.M6*140	SUS-304
16	753430006-01	Spring washer	9	M6 · 1/4"	SUS-304
17	0443FS0075	Motor cover	1		SUS-304
18	452FS015010	Gasket	1		N-70
19	73303040081	Screw	2	Round cross M4*8	SC
20	65312	Shim	1	57mm	SC
21	721250050	Capacitor	1	250V*50UF	
22	757300004	Washer	1	4MM	SC
23	811802	Earth lead	1	14AWG*20cm	
24	73433040121	Screw	2	CrossM4*12	SUS-304
25	7127-06	Thermal protector	1	MGA-1002-806	
26	0336FS0075	Switch plate	1		FC-20
27	751306202	Wave washer	3	BWW-6202	SC
28	79362021	Bearing	1	ZZ*6202	
29	752306202-02	Washer	1	15*23*1T	SC
30	321FS0075	Shaft/Rotor without Bearing	1	195*60*15	SUS-410
31	772431-01	Key	1	4*4*10	SUS-304
32	64901123A	Insulating sheet	1	123MM*50	303 304
33	311110206F3-B	Stator	1	125*60*60L	
34	6531117	Shim	1	17MM	SC
					!
35	1743125120	Motor frame	1	125*122H	SUS-304
36	79363021	Bearing	1	ZZ*6302*C3	ļ <u>-</u> .
37	411026-01	O'ring	1	2.62MM*120.3	N-70
38	1936FS0075	Bearing bracket	1		FC-20
39	411031-01	O'ring	1	3.1MM*104.4	N-70
40	432214	Mech.seal	1	Double-ED*560*M14	
41	411026-03	O'ring	1	2.62MM*165	N-70
42	1136FS0075	Seal bracket	1		FC-20
43	459010	Gasket	1		N-70
44	73432100161	Screw	1	Socket hex.M10*16	SUS-304
45	73432060301	Screw	3	Socket hex.M6*30	SUS-304
46	4214316-02	Oil seal	1	16MM-30*5	SUS-304
47	674315-01	Shaft sleeve	1	15MM*11*10.5H	SUS-304
48	1536FS0075098	Impeller	1	98*11	FC-20
49	752430010-01	Washer	1	M10*22*1T	SUS-304
50	753430010-01	Spring washer	1	M10 · 3/8"	SUS-304
51	7434310	Nut	1	M10	SUS-304
52	454FLS004010	Gasket	1		N-90
53	1236FS0075	Inlet plate	1		FC-20
54	73431060451	Screw	3	Flat hex.M6*45	SUS-304
55 56	13430705007	Strainer	1	7MM*50*176	SUS-304
56	73431050121	Screw	3	Flat hex.M5*12	SUS-304







1	MODY	M-2		60HZ	REV:	А
2	Index	Code No	Description	Q'ty	Size	Material
3	1	7424305			M5	SUS-304
4	2	753430005-01	Spring washer	2	M5 · 3/16"	SUS-304
S	3	752430005	Washer	4	M5.1*11.17*1T	SUS-304
6 66715120 Cable gland 1 SJTW · 12A · 3C · 10M NBR 7 7424308 Nut 4 M8 SUS-304 8 752430008-01 Washer 4 M8*19*1.1T SUS-304 9 01360632-1 Discharge head 1 2" NPT FC-20 11 455FS007510 Gasket 1 N-70 12 02434 Handle 1 SUS-304 13 1843FS0075 Outer case 1 N-70 14 451FS007510 Gasket 1 Flat hex.M6*180 SUS-304 16 753436001851 Screw 4 Flat hex.M6*180 SUS-304 16 753430006-01 Spring washer 11 M6 · 1/4" SUS-304 18 73330340081 Screw 2 Round cross M4*8 SC 20 72140030 Capacitor 1 400*30F SC 20 72140030 Capacitor 1 400*30F SC	4	8104123100111	Cable	1	SJTW · 12A*3C*10M	
6 66715120 Cable gland 1 SJTW · 12A · 3C · 10M NBR 7 7424308 Nut 4 M8 SUS-304 8 752430008-01 Washer 4 M8*19*1.1T SUS-304 9 01360632-1 Discharge head 1 2" NPT FC-20 11 455FS007510 Gasket 1 N-70 12 02434 Handle 1 SUS-304 13 1843FS0075 Outer case 1 N-70 14 451FS007510 Gasket 1 Flat hex.M6*180 SUS-304 16 753436001851 Screw 4 Flat hex.M6*180 SUS-304 16 753430006-01 Spring washer 11 M6 · 1/4" SUS-304 18 73330340081 Screw 2 Round cross M4*8 SC 20 72140030 Capacitor 1 400*30F SC 20 72140030 Capacitor 1 400*30F SC	5	68431	Gland Holder	1		SUS-304
7 7424308 Nut 4 M8 SUS-304 8 752430008-01 Washer 4 M8*19*1.1T SUS-304 9 01360632-1 Discharge head 1 2" NPT FC-20 10 1401061 Flange 1 2" FC-20 11 455F5007510 Gasket 1 SUS-304 13 1843F5007510 Gasket 1 N-70 14 451F5007510 Gasket 1 Motor cover 1 15 73436061851 Screw 4 Flat hex.M6*180 SUS-304 16 753430006-01 Spring washer 11 M6 · 1/4" SUS-304 16 753430006-01 Spring washer 1 M6 · 1/4" SUS-304 18 73303040081 Screw 2 Round cross M4*8 SC 19 65312 Shim 1 57mm SC 20 721400030 Capacitor 1 400V*30UF A 21		66715120		1	SJTW · 12A*3C*10M	
8 752430008-01 Washer 4 M8*19*1.1T SUS-304 9 01360632-1 Discharge head 1 2" NPT FC-20 11 4455FS007510 Gasket 1 " FC-20 12 02434 Handle 1 SUS-304 13 1843FS0075 Outer case 1 SUS-304 14 451FS007510 Gasket 1 N-70 15 73436061851 Screw 4 Flat hex.M6*180 SUS-304 16 753430006-01 Spring washer 11 M6 · 1/4" SUS-304 17 0443FCS0150 Motor cover 1 Round cross M4*8 SC 19 65312 Shim 1 S7mm SC 20 721440030 Capacitor 1 400v*30UF AVASHER 21 452FS015010 Gasket 1 1 AVAM SC 23 811202 Earth lead 1 12AWG*25cm SC AVASHAY S			· · · · · · · · · · · · · · · · · · ·	4		4
9 01360632-1 Discharge head 1 2" NPT FC-20 10 1401061 Flange 1 2" FC-20 11 445FS007510 Gasket 1 N-70 12 02434 Handle 1 SUS-304 13 1843FS0075 Outer case 1 SUS-304 14 451FS007510 Gasket 1 N-70 15 73436061851 Screw 4 Flat hex.M6*180 SUS-304 16 753430006-01 Spring washer 11 M6 · 1/4" SUS-304 17 0443FCS0150 Motor cover 1 SUS-304 18 73303040081 Screw 2 Round cross M4*8 SC 19 65312 Shim 1 57mm SC 20 721400030 Capacitor 1 400V*30UF 21 452FS015010 Gasket 1 N-70 22 757300004 Washer 1 4MM SC 23 811202 Earth lead 1 12AWG*25cm 24 73433040121 Screw 2 CrossM4*12 SUS-304 25 7127-04 Thermal protector 1 CCXL00 CGHOOXN 26 0336FCS0150 Switch plate 1 SZ*6203 29 752306203-01 Washer 1 M17*39*1T SC 28 79362031 Bearing 1 ZZ*6203 29 752306203-01 Washer 1 M17*39*1T SC 30 321KO0150 Shaft, Foot without 8 FC-20 33 311110209F3-B Stator 1 125*60*90L 34 6531117 Shim 1 127MM SC 35 1743125160 Motor frame 1 125*60*90L 36 4774321010 Gasket 1 125*60*90L 37 457FCS015010 Gasket 1 125*60*90L 38 1936FCS0150 Sample, Foot without 8 FC-20 39 44 6531117 Shim 1 17MM SC 37 457FCS015010 Gasket 1 125*60*90L 38 1936FCS0150 Seal bracket 1 125*60*90L 39 411026-01 Oring 1 262MM*120.3 N-70 40 432216-1 Mech.seal 1 ED*560*M16-1 41 456FCS015010 Gasket 1 D*560*M16-1 41 456FCS015010 Gasket 1 D*560*M16-1 44 7343210016 Screw 4 Socket hex.M10*16 SUS-304 46 674315-02 Shaft sleeve 1 Socket hex.M10*16 SUS-304 47 4214316-01 Oring 1 262MM*120.3 N-70 40 432216-1 Mech.seal 1 ED*560*M16-1 41 456FCS015010 Gasket 1 D*560*M16-1 41 456FCS015010 Gasket 1 Socket hex.M10*16 SUS-304 46 674315-02 Shaft sleeve 1 Socket hex.M10*16 SUS-304 47 4214316-01 Oring 1 262MM*120.3 N-70 40 432216-1 Mech.seal 1 ED*560*M16-1 41 456FCS015010 Gasket 1 Socket hex.M10*16 SUS-304 46 674315-02 Shaft sleeve 1 Socket hex.M10*16 SUS-304 47 52430010-01 Washer 1 M10*22*1T SUS-304 48 53430008-01 Spring washer 4 Socket hex.M6*25 SUS-304 55 73430008-01 Spring washer 4 Flat hex.M8*30 SUS-304 56 13431007008 Strainer 1 10MM*70*218 SUS-304 56 13431007008 Strainer 1 10MM*70*218 SUS-304	8			4	<u> </u>	
10						·
11	ļ					
12						ļ
13						
14						4
15						
16						<u> </u>
17						
18					M6 · 1/4"	
19						1
20	18	73303040081	Screw	2		SC
21	19	65312	Shim	1	57mm	SC
22 757300004 Washer 1 4MM SC 23 811202 Earth lead 1 12AWG*25cm SUS-304 24 73433040121 Screw 2 CrossM4*12 SUS-304 25 7127-04 Thermal protector 1 CCXL00 CGHOOXN FC-20 26 0336FCS0150 Switch plate 1 ECXL00 CGHOOXN FC-20 27 751306203 Wave washer 2 BWW-6203 SC 28 79362031 Bearing 1 ZZ*6203 SC 29 752306203-01 Washer 1 M17*39*1T SC 30 321K00150 Shatr/retore-reichout Bearing 1 250.5*90 S410 31 772431-01 Key 1 4*4*10 SUS-304 32 64901123A Insulating sheet 1 123MM*50 33 33 311110209F3-B Stator 1 125*60*90L 34 34 6531117 Shim 1	20	721400030	Capacitor	1	400V*30UF	
23	21	452FS015010	Gasket	1		N-70
23	22	757300004	Washer	1	4MM	SC
24 73433040121 Screw 2 CrossM4*12 SUS-304 25 7127-04 Thermal protector 1 CCXL00 CGHOOXN 26 0336FCS0150 Switch plate 1 FC-20 27 751306203 Wave washer 2 BWW-6203 SC 28 79362031 Bearing 1 ZZ*6203 SC 29 752306203-01 Washer 1 M17*39*1T SC 30 321K00150 Shaft/Rotor without Bearing 1 250.5*90 S410 31 772431-01 Key 1 4*4*10 SUS-304 32 64901123A Insulating sheet 1 123MM*50 SUS-304 33 311110209F3-B Stator 1 125*60*90L Stator 34 6531117 Shim 1 17MM SC 35 1743125160 Motor frame 1 125*161H SUS-304 36 79362041 Bearing bracket 1 FC-204				1		
25 7127-04 Thermal protector 1 CCXL00 CGHOOXN 26 0336FCS0150 Switch plate 1 FC-20 27 751306203 Wave washer 2 BWW-6203 SC 28 79362031 Bearing 1 ZZ*6203 SC 29 752306203-01 Washer 1 M17*39*1T SC 30 321KO0150 Shaltr/Rotor without Bearing 1 250.5*90 S410 31 772431-01 Key 1 4*4*10 SUS-304 32 64901123A Insulating sheet 1 123MM*50 33 311110209F3-B Stator 1 125*60*90L 34 6531117 Shim 1 17MM SC 35 1743125160 Motor frame 1 125*161H SUS-304 36 79362041 Bearing 1 ZZ*6204 N-70 38 1936FCS01500 Gasket 1 FC-20 N-70 38					<u> </u>	SUS-304
26 0336FCS0150 Switch plate 1 FC-20 27 751306203 Wave washer 2 BWW-6203 SC 28 79362031 Bearing 1 ZZ*6203 TS2306203-01 Washer 1 M17*39*1T SC 30 321KO0150 Shaft/Roto without Bearing 1 250.5*90 S410 31 772431-01 Key 1 4*4*10 SUS-304 32 64901123A Insulating sheet 1 123MM*50 33 311110209F3-B Stator 1 125*60*90L 34 6531117 Shim 1 125*60*90L 35 1743125160 Motor frame 1 125*161H SUS-304 36 79362041 Bearing 1 ZZ*6204 SUS-304 37 457FCS015010 Gasket 1 FC-204 N-70 38 1936FCS0150 Bearing bracket 1 FC-20 N-70 40 432216-1 Mech.seal <						303 301
27 751306203 Wave washer 2 BWW-6203 SC 28 79362031 Bearing 1 ZZ*6203 27 29 752306203-01 Washer 1 M17*39*1T SC 30 321KO0150 Shart/Rotor without Bearing 1 250.5*90 S410 31 772431-01 Key 1 4*4*10 SUS-304 32 64901123A Insulating sheet 1 123MM*50 33 311110209F3-B Stator 1 125*60*90L 34 6531117 Shim 1 17MM SC 35 1743125160 Motor frame 1 125*161H SUS-304 36 79362041 Bearing 1 ZZ*6204 TC*6204 37 457FCS015010 Gasket 1 FC-204 TC*20 38 1936FCS0150 Bearing bracket 1 ED*560*M16-1 FC-20 40 432216-1 Mech.seal 1 ED*560*M16-1 N-70<					CCALOU CONTOUNIN	FC-20
28 79362031 Bearing 1 ZZ*6203 29 752306203-01 Washer 1 M17*39*1T SC 30 321K00150 Shaft/Rotor without Bearing 1 250.5*90 S410 31 772431-01 Key 1 4*4*10 SUS-304 32 64901123A Insulating sheet 1 123MM*50 33 311110209F3-B Stator 1 125*60*90L 34 6531117 Shim 1 17MM SC 35 1743125160 Motor frame 1 125*161H SUS-304 36 79362041 Bearing 1 ZZ*6204 TY*6204 37 457FCS015010 Gasket 1 N-70 TY*6204 TY*70 38 1936FCS0150 Bearing bracket 1 DX*70 TY*70					D/M/M/ 62/02	
29 752306203-01 Washer 1 M17*39*1T SC 30 321K00150 Shaft/Rotor without Bearing 1 250.5*90 S410 31 772431-01 Key 1 4*4*10 SUS-304 32 64901123A Insulating sheet 1 123MM*50 S 33 311110209F3-B Stator 1 125*60*90L S 34 6531117 Shim 1 17MM SC 35 1743125160 Motor frame 1 125*161H SUS-304 36 79362041 Bearing 1 ZZ*6204 N-70 38 1936FCS015010 Gasket 1 FC-20 N-70 39 411026-01 O'ring 1 2.62MM*120.3 N-70 40 432216-1 Mech.seal 1 ED*560*M16-1 N-70 42 1136FCS01501 Gasket 1 N-70 N-70 43 459010 Gasket 1 Socket hex.M1					<u> </u>	30
30 321KO0150 Shaft/Rotor without Bearing 1 250.5*90 S410 31 772431-01 Key 1 4*4*10 SUS-304 32 64901123A Insulating sheet 1 123MM*50 33 311110209F3-B Stator 1 125*60*90L 34 6531117 Shim 1 17MM SC 35 1743125160 Motor frame 1 125*161H SUS-304 36 79362041 Bearing 1 ZZ*6204 37 457FCS015010 Gasket 1 TZ*6204 38 1936FCS0150 Bearing bracket 1 ED*560*M16-1 40 432216-1 Mech.seal 1 ED*560*M16-1 41 456FCS015010 Gasket 1 FC-20 43 459010 Gasket 1 FC-20 44 73432100161 Screw 1 Socket hex.M10*16 SUS-304 45 73432060251 Screw 4 Socket hex.M6*25 SUS-304 46 674315-02 Shaft sleeve 1 15MM*12*10.5H SUS-304 47 4214316-01 Oil seal 1 118*12 FC-20 49 752430010-01 Washer 1 M10*22*1T SUS-304 50 753430010-01 Spring washer 1 M10*27*1T SUS-304 51 7434310 Nut 1 M10 SUS-304 52 454FCS015010 Gasket 1 FC-20 47 753430008-01 Spring washer 1 M10*22*1T SUS-304 53 75343008-01 Spring washer 4 M8*5/16" SUS-304 55 73431080301 Screw 4 Flat hex.M8*30 SUS-304 56 13431007008 Strainer 1 10MM*70*218 SUS-304 56 13431007008 Strainer 1 10MM*70*218 SUS-304 50 TANABATON TANABAT					<u> </u>	
31 772431-01 Key 1 4*4*10 SUS-304 32 64901123A Insulating sheet 1 123MM*50 33 311110209F3-B Stator 1 125*60*90L 34 6531117 Shim 1 17MM SC 35 1743125160 Motor frame 1 125*161H SUS-304 36 79362041 Bearing 1 ZZ*6204 TO 37 457FCS015010 Gasket 1 TO TO 38 1936FCS0150 Bearing bracket 1 FC-20 TO TO 39 411026-01 O'ring 1 2.62MM*120.3 N-70 40 432216-1 Mech.seal 1 ED*560*M16-1 41 456FCS015010 Gasket 1 N-70 42 1136FCS0150 Seal bracket 1 FC-20 43 459010 Gasket 1 Socket hex.M10*16 SUS-304 45 73432060251					<u> </u>	
32 64901123A Insulating sheet 1 123MM*50 33 311110209F3-B Stator 1 125*60*90L 34 6531117 Shim 1 17MM SC 35 1743125160 Motor frame 1 125*161H SUS-304 36 79362041 Bearing 1 ZZ*6204 N-70 37 457FCS015010 Gasket 1 N-70 FC-20 39 411026-01 O'ring 1 2.62MM*120.3 N-70 40 432216-1 Mech.seal 1 ED*560*M16-1 41 456FCS015010 Gasket 1 N-70 42 1136FCS01501 Gasket 1 N-70 43 459010 Gasket 1 N-70 44 73432100161 Screw 1 Socket hex.M6*25 SUS-304 45 73432060251 Screw 4 Socket hex.M6*25 SUS-304 47 4214316-01 Oil seal 1						1
33 311110209F3-B Stator 1 125*60*90L 34 6531117 Shim 1 17MM SC 35 1743125160 Motor frame 1 125*161H SUS-304 36 79362041 Bearing 1 ZZ*6204 N-70 37 457FCS015010 Gasket 1 N-70 38 1936FCS0150 Bearing bracket 1 FC-20 39 411026-01 O'ring 1 2.62MM*120.3 N-70 40 432216-1 Mech.seal 1 ED*560*M16-1 N-70 41 456FCS015010 Gasket 1 N-70 N-70 42 1136FCS0150 Seal bracket 1 N-70 N-70 44 73432100161 Screw 1 Socket hex.M10*16 SUS-304 45 73432060251 Screw 4 Socket hex.M6*25 SUS-304 46 674315-02 Shaft sleeve 1 15MM*12*10.5H SUS-304 <t< td=""><td></td><td></td><td></td><td></td><td></td><td>505-304</td></t<>						505-304
34 6531117 Shim 1 17MM SC 35 1743125160 Motor frame 1 125*161H SUS-304 36 79362041 Bearing 1 ZZ*6204 37 457FCS015010 Gasket 1 N-70 38 1936FCS0150 Bearing bracket 1 FC-20 39 411026-01 O'ring 1 2.62MM*120.3 N-70 40 432216-1 Mech.seal 1 ED*560*M16-1 N-70 41 456FCS015010 Gasket 1 FC-20 43 459010 Gasket 1 N-70 44 73432100161 Screw 1 Socket hex.M10*16 SUS-304 45 73432060251 Screw 4 Socket hex.M6*25 SUS-304 46 674315-02 Shaft sleeve 1 15MM*12*10.5H SUS-304 47 4214316-01 Oil seal 1 16MM-30*7 SUS-304 48 1536FCS015018						
35 1743125160 Motor frame 1 125*161H SUS-304 36 79362041 Bearing 1 ZZ*6204 N-70 37 457FCS015010 Gasket 1 N-70 38 1936FCS0150 Bearing bracket 1 FC-20 39 411026-01 O'ring 1 2.62MM*120.3 N-70 40 432216-1 Mech.seal 1 ED*560*M16-1 N-70 41 456FCS015010 Gasket 1 FC-20 43 459010 Gasket 1 N-70 44 73432100161 Screw 1 Socket hex.M10*16 SUS-304 45 73432060251 Screw 4 Socket hex.M6*25 SUS-304 46 674315-02 Shaft sleeve 1 15MM*12*10.5H SUS-304 47 4214316-01 Oil seal 1 16MM-30*7 SUS-304 48 1536FCS015018 Impeller 1 M10*22*1T SUS-304		<u> </u>				
36 79362041 Bearing 1 ZZ*6204 37 457FCS015010 Gasket 1 N-70 38 1936FCS0150 Bearing bracket 1 FC-20 39 411026-01 O'ring 1 2.62MM*120.3 N-70 40 432216-1 Mech.seal 1 ED*560*M16-1 41 456FCS015010 Gasket 1 N-70 42 1136FCS0150 Seal bracket 1 FC-20 43 459010 Gasket 1 N-70 44 73432100161 Screw 1 Socket hex.M10*16 SUS-304 45 73432060251 Screw 4 Socket hex.M6*25 SUS-304 46 674315-02 Shaft sleeve 1 15MM*12*10.5H SUS-304 47 4214316-01 Oil seal 1 16MM-30*7 SUS-304 48 1536FCS0150118 Impeller 1 118*12 FC-20 49 752430010-01 Washer <						<u> </u>
37 457FCS015010 Gasket 1 N-70 38 1936FCS0150 Bearing bracket 1 FC-20 39 411026-01 O'ring 1 2.62MM*120.3 N-70 40 432216-1 Mech.seal 1 ED*560*M16-1 N-70 41 456FCS015010 Gasket 1 N-70 42 1136FCS0150 Seal bracket 1 FC-20 43 459010 Gasket 1 N-70 44 73432100161 Screw 1 Socket hex.M10*16 SUS-304 45 73432060251 Screw 4 Socket hex.M6*25 SUS-304 46 674315-02 Shaft sleeve 1 15MM*12*10.5H SUS-304 47 4214316-01 Oil seal 1 16MM-30*7 SUS-304 48 1536FCS0150118 Impeller 1 118*12 FC-20 49 752430010-01 Washer 1 M10*22*1T SUS-304 50 <td< td=""><td>35</td><td></td><td>Motor frame</td><td>1</td><td>L</td><td>SUS-304</td></td<>	35		Motor frame	1	L	SUS-304
38 1936FCS0150 Bearing bracket 1 FC-20 39 411026-01 O'ring 1 2.62MM*120.3 N-70 40 432216-1 Mech.seal 1 ED*560*M16-1 N-70 41 456FCS015010 Gasket 1 N-70 N-70 42 1136FCS0150 Seal bracket 1 N-70 N-70 44 73432100161 Screw 1 Socket hex.M10*16 SUS-304 45 73432060251 Screw 4 Socket hex.M6*25 SUS-304 46 674315-02 Shaft sleeve 1 15MM*12*10.5H SUS-304 47 4214316-01 Oil seal 1 16MM-30*7 SUS-304 48 1536FCS0150118 Impeller 1 118*12 FC-20 49 752430010-01 Washer 1 M10*22*1T SUS-304 50 753430010-01 Spring washer 1 M10 SUS-304 51 7434310 Nut 1	36	79362041	Bearing	1	ZZ*6204	
39 411026-01 O'ring 1 2.62MM*120.3 N-70 40 432216-1 Mech.seal 1 ED*560*M16-1 41 456FCS015010 Gasket 1 N-70 42 1136FCS0150 Seal bracket 1 FC-20 43 459010 Gasket 1 N-70 44 73432100161 Screw 1 Socket hex.M10*16 SUS-304 45 73432060251 Screw 4 Socket hex.M6*25 SUS-304 46 674315-02 Shaft sleeve 1 15MM*12*10.5H SUS-304 47 4214316-01 Oil seal 1 16MM-30*7 SUS-304 48 1536FCS0150118 Impeller 1 118*12 FC-20 49 752430010-01 Washer 1 M10*22*1T SUS-304 50 753430010-01 Spring washer 1 M10 · 3/8" SUS-304 51 7434310 Nut 1 M10 · 3/8" SUS-304	37	457FCS015010	Gasket	1		N-70
40 432216-1 Mech.seal 1 ED*560*M16-1 41 456FCS015010 Gasket 1 N-70 42 1136FCS0150 Seal bracket 1 FC-20 43 459010 Gasket 1 Socket hex.M10*16 SUS-304 44 73432100161 Screw 1 Socket hex.M6*25 SUS-304 45 73432060251 Screw 4 Socket hex.M6*25 SUS-304 46 674315-02 Shaft sleeve 1 15MM*12*10.5H SUS-304 47 4214316-01 Oil seal 1 16MM-30*7 SUS-304 48 1536FCS0150118 Impeller 1 118*12 FC-20 49 752430010-01 Washer 1 M10*22*1T SUS-304 50 753430010-01 Spring washer 1 M10 SUS-304 51 7434310 Nut 1 M10 SUS-304 52 454FCS015010 Gasket 1 N-80	38	1936FCS0150	Bearing bracket	1		FC-20
41 456FCS015010 Gasket 1 N-70 42 1136FCS0150 Seal bracket 1 FC-20 43 459010 Gasket 1 N-70 44 73432100161 Screw 1 Socket hex.M10*16 SUS-304 45 73432060251 Screw 4 Socket hex.M6*25 SUS-304 46 674315-02 Shaft sleeve 1 15MM*12*10.5H SUS-304 47 4214316-01 Oil seal 1 16MM-30*7 SUS-304 48 1536FCS0150118 Impeller 1 118*12 FC-20 49 752430010-01 Washer 1 M10*22*1T SUS-304 50 753430010-01 Spring washer 1 M10 SUS-304 51 7434310 Nut 1 M10 SUS-304 52 454FCS015010 Gasket 1 N-80 53 1236FCS0150A Inlet plate 1 M8 · 5/16" SUS-304 5	39	411026-01	O'ring	1	2.62MM*120.3	N-70
41 456FCS015010 Gasket 1 N-70 42 1136FCS0150 Seal bracket 1 FC-20 43 459010 Gasket 1 N-70 44 73432100161 Screw 1 Socket hex.M10*16 SUS-304 45 73432060251 Screw 4 Socket hex.M6*25 SUS-304 46 674315-02 Shaft sleeve 1 15MM*12*10.5H SUS-304 47 4214316-01 Oil seal 1 16MM-30*7 SUS-304 48 1536FCS0150118 Impeller 1 118*12 FC-20 49 752430010-01 Washer 1 M10*22*1T SUS-304 50 753430010-01 Spring washer 1 M10 SUS-304 51 7434310 Nut 1 M10 SUS-304 52 454FCS015010 Gasket 1 N-80 53 1236FCS0150A Inlet plate 1 M8 · 5/16" SUS-304 5	40	432216-1	Mech.seal	1	ED*560*M16-1	
42 1136FCS0150 Seal bracket 1 FC-20 43 459010 Gasket 1 N-70 44 73432100161 Screw 1 Socket hex.M10*16 SUS-304 45 73432060251 Screw 4 Socket hex.M6*25 SUS-304 46 674315-02 Shaft sleeve 1 15MM*12*10.5H SUS-304 47 4214316-01 Oil seal 1 16MM-30*7 SUS-304 48 1536FCS0150118 Impeller 1 118*12 FC-20 49 752430010-01 Washer 1 M10*22*1T SUS-304 50 753430010-01 Spring washer 1 M10 · 3/8" SUS-304 51 7434310 Nut 1 M10 SUS-304 52 454FCS015010 Gasket 1 N-80 53 1236FCS0150A Inlet plate 1 M8 · 5/16" SUS-304 55 73431080301 Screw 4 Flat hex.M8*30 SUS-3	41			1		N-70
43 459010 Gasket 1 N-70 44 73432100161 Screw 1 Socket hex.M10*16 SUS-304 45 73432060251 Screw 4 Socket hex.M6*25 SUS-304 46 674315-02 Shaft sleeve 1 15MM*12*10.5H SUS-304 47 4214316-01 Oil seal 1 16MM-30*7 SUS-304 48 1536FCS0150118 Impeller 1 118*12 FC-20 49 752430010-01 Washer 1 M10*22*1T SUS-304 50 753430010-01 Spring washer 1 M10 3/8" SUS-304 51 7434310 Nut 1 M10 SUS-304 52 454FCS015010 Gasket 1 N-80 53 1236FCS0150A Inlet plate 1 M8 · 5/16" SUS-304 55 73431080301 Screw 4 Flat hex.M8*30 SUS-304 56 13431007008 Strainer 1						
44 73432100161 Screw 1 Socket hex.M10*16 SUS-304 45 73432060251 Screw 4 Socket hex.M6*25 SUS-304 46 674315-02 Shaft sleeve 1 15MM*12*10.5H SUS-304 47 4214316-01 Oil seal 1 16MM-30*7 SUS-304 48 1536FCS0150118 Impeller 1 118*12 FC-20 49 752430010-01 Washer 1 M10*22*1T SUS-304 50 753430010-01 Spring washer 1 M10 · 3/8" SUS-304 51 7434310 Nut 1 M10 SUS-304 52 454FCS015010 Gasket 1 N-80 53 1236FCS0150A Inlet plate 1 M8 · 5/16" SUS-304 54 753430008-01 Spring washer 4 M8 · 5/16" SUS-304 55 73431080301 Screw 4 Flat hex.M8*30 SUS-304 56 13431007008 Strainer						
45 73432060251 Screw 4 Socket hex.M6*25 SUS-304 46 674315-02 Shaft sleeve 1 15MM*12*10.5H SUS-304 47 4214316-01 Oil seal 1 16MM-30*7 SUS-304 48 1536FCS0150118 Impeller 1 118*12 FC-20 49 752430010-01 Washer 1 M10*22*1T SUS-304 50 753430010-01 Spring washer 1 M10 · 3/8" SUS-304 51 7434310 Nut 1 M10 SUS-304 52 454FCS015010 Gasket 1 N-80 53 1236FCS0150A Inlet plate 1 FC-20 54 753430008-01 Spring washer 4 M8 · 5/16" SUS-304 55 73431080301 Screw 4 Flat hex.M8*30 SUS-304 56 13431007008 Strainer 1 10MM*70*218 SUS-304					Socket hex M10*16	
46 674315-02 Shaft sleeve 1 15MM*12*10.5H SUS-304 47 4214316-01 Oil seal 1 16MM-30*7 SUS-304 48 1536FCS0150118 Impeller 1 118*12 FC-20 49 752430010-01 Washer 1 M10*22*1T SUS-304 50 753430010-01 Spring washer 1 M10 · 3/8" SUS-304 51 7434310 Nut 1 M10 SUS-304 52 454FCS015010 Gasket 1 N-80 53 1236FCS0150A Inlet plate 1 FC-20 54 753430008-01 Spring washer 4 M8 · 5/16" SUS-304 55 73431080301 Screw 4 Flat hex.M8*30 SUS-304 56 13431007008 Strainer 1 10MM*70*218 SUS-304					<u> </u>	<u> </u>
47 4214316-01 Oil seal 1 16MM-30*7 SUS-304 48 1536FCS0150118 Impeller 1 118*12 FC-20 49 752430010-01 Washer 1 M10*22*1T SUS-304 50 753430010-01 Spring washer 1 M10 · 3/8" SUS-304 51 7434310 Nut 1 M10 SUS-304 52 454FCS015010 Gasket 1 N-80 53 1236FCS0150A Inlet plate 1 FC-20 54 753430008-01 Spring washer 4 M8 · 5/16" SUS-304 55 73431080301 Screw 4 Flat hex.M8*30 SUS-304 56 13431007008 Strainer 1 10MM*70*218 SUS-304						
48 1536FCS0150118 Impeller 1 118*12 FC-20 49 752430010-01 Washer 1 M10*22*1T SUS-304 50 753430010-01 Spring washer 1 M10 · 3/8" SUS-304 51 7434310 Nut 1 M10 SUS-304 52 454FCS015010 Gasket 1 N-80 53 1236FCS0150A Inlet plate 1 FC-20 54 753430008-01 Spring washer 4 M8 · 5/16" SUS-304 55 73431080301 Screw 4 Flat hex.M8*30 SUS-304 56 13431007008 Strainer 1 10MM*70*218 SUS-304					<u> </u>	
49 752430010-01 Washer 1 M10*22*1T SUS-304 50 753430010-01 Spring washer 1 M10 · 3/8" SUS-304 51 7434310 Nut 1 M10 SUS-304 52 454FCS015010 Gasket 1 N-80 53 1236FCS0150A Inlet plate 1 FC-20 54 753430008-01 Spring washer 4 M8 · 5/16" SUS-304 55 73431080301 Screw 4 Flat hex.M8*30 SUS-304 56 13431007008 Strainer 1 10MM*70*218 SUS-304						
50 753430010-01 Spring washer 1 M10 · 3/8" SUS-304 51 7434310 Nut 1 M10 SUS-304 52 454FCS015010 Gasket 1 N-80 53 1236FCS0150A Inlet plate 1 FC-20 54 753430008-01 Spring washer 4 M8 · 5/16" SUS-304 55 73431080301 Screw 4 Flat hex.M8*30 SUS-304 56 13431007008 Strainer 1 10MM*70*218 SUS-304					<u> </u>	
51 7434310 Nut 1 M10 SUS-304 52 454FCS015010 Gasket 1 N-80 53 1236FCS0150A Inlet plate 1 FC-20 54 753430008-01 Spring washer 4 M8 · 5/16" SUS-304 55 73431080301 Screw 4 Flat hex.M8*30 SUS-304 56 13431007008 Strainer 1 10MM*70*218 SUS-304						
52 454FCS015010 Gasket 1 N-80 53 1236FCS0150A Inlet plate 1 FC-20 54 753430008-01 Spring washer 4 M8 · 5/16" SUS-304 55 73431080301 Screw 4 Flat hex.M8*30 SUS-304 56 13431007008 Strainer 1 10MM*70*218 SUS-304					<u> </u>	
53 1236FCS0150A Inlet plate 1 FC-20 54 753430008-01 Spring washer 4 M8 · 5/16" SUS-304 55 73431080301 Screw 4 Flat hex.M8*30 SUS-304 56 13431007008 Strainer 1 10MM*70*218 SUS-304						
54 753430008-01 Spring washer 4 M8 · 5/16" SUS-304 55 73431080301 Screw 4 Flat hex.M8*30 SUS-304 56 13431007008 Strainer 1 10MM*70*218 SUS-304						
55 73431080301 Screw 4 Flat hex.M8*30 SUS-304 56 13431007008 Strainer 1 10MM*70*218 SUS-304					M8 · 5/16"	SUS-304
56 13431007008 Strainer 1 10MM*70*218 SUS-304						SUS-304
			Strainer	1		SUS-304
				3	!	SUS-304



LIMITED WARRANTY

<u>WARRANTY PERIOD</u>: We warrant that our pumps, when installed and maintained in accordance with our instructions, will be free of defects in material and workmanship under normal use and service, during the following time: **One (1) year from the date of installation, or (18) months from the date of shipment, whichever occurs first**

<u>WARRANTY CLAIM PROCEDURE:</u> Within the above Warranty Period, we will evaluate claims under this warranty, provided that such claims are submitted in the following <u>sequential</u> steps:

- (a) Customer submits to Mody Pumps, Inc. via fax, e-mail attachment, or trackable mail service a completed Warranty Evaluation Form (WEF) within five (5) days after discovery of the claimed defect;
- (b) Mody Pumps, Inc. issues the Customer a <u>written</u> Return Material Authorization (RMA), <u>via fax or e-mail</u>, within seven (7) business days of receiving the Customer's WEF;
- (c) No later than five (5) business days after the date recorded on the RMA, the subject pump must either be received at, or placed in the shipper's possession for transport to, Mody Pumps, Inc. or its Authorized Service Center. A warranty-claimed pump can only be received at Mody Pumps, Inc. or its Authorized Service Center if it is returned with a valid RMA from Mody Pumps, Inc.

VOIDING FACTORS: This warranty shall not apply when damage is caused by such factors as, but not limited to: (a) improper installation, (b) improper voltage, (c) lightning, (d) sand or other abrasive materials, (e) scale or corrosion build-up due to excessive chemical content, (f) errors in specifications, (g) errors in bills of materials, (h) any modification of the product. We will not be responsible for loss, damage, or labor and other related costs that result from interruption of service caused by defective parts. Neither will we accept charges incurred by others without our prior written approval. This warranty is void if our inspection reveals that the product was used in a manner inconsistent with normal industry practice and/or our recommendations or instructions. The Customer is responsible for communicating all vital information about the application and use of the product. THE SOLE AND EXCLUSIVE REMEDY FOR A VALID CLAIM ON ANY AND ALL PRODUCT WARRANTIES SHALL BE <u>PRODUCT</u> REPLACEMENT OR REPAIR AT OUR ELECTION, FOB POINT OF MANUFACTURE OR AUTHORIZED REPAIR STATION, OF SUCH PRODUCTS AND/OR PARTS AS PROVEN DEFECTIVE.

Any additional guarantees involving special, unusual or extraordinary performance specifications must be in writing, and such writing must be signed by an authorized representative of Mody Pumps, Inc., BEFORE the subject pump is used under such additional guarantees. Whenever user-commissioned field testing results differ from our field-conditions-adjusted lab results, our laboratory results shall control. Components or accessories that come with our pumps, but have been manufactured by others, are subject only to the original manufacturer's warranty. Recommendations for special applications, or those based on our systems analyses and evaluations, will be based on our best available experience and published or generally accepted industry standards. SUCH RECOMMENDATIONS DO NOT CONSTITUTE A WARRANTY OF SATISFACTORY PERFORMANCE, AND NO SUCH WARRANTY IS EVER GIVEN.

THIS WARRANTY RELATES ONLY TO OUR PRODUCT. WE WILL VIGOROUSLY DEFEND AGAINST ANY CLAIM OF OUR LIABILITY FOR DAMAGES AND COSTS THAT FLOW FROM FACTORS BEYOND OUR DIRECT AND PROXIMAL CONTROL, INFLUENCE, AND RESPONSIBILITY, INCLUDING, BUT NOT LIMITED TO, LOST PROFITS, LOST INCOME, LABOR CHARGES, OR DELAYS IN PRODUCTION. THIS WARRANTY IS EXPRESSLY IN LIEU OF ANY OTHER EXPRESS OR IMPLIED WARRANTY, INCLUDING ANY WARRANTY OF MERCHANTABILITY OR FITNESS FOR A PARTICULAR PURPOSE.

No rights extended under this warranty shall be assigned to any person, whether by operation of law or otherwise, without our prior written approval. This warranty is subject to change without notice.

Mody Pumps Inc.: 2166 Zeus Court, Bakersfield, CA 93308 Tel.: (661) 392-7600 Fax: (661) 392-7601